

THM & VOC
Removal Systems
Mini Presentation



# THM / VOC Removal- System Options

Floating Spray Aeration For Tanks and Clearwells

**Skid-Mounted Stations For Use Along The Line** 



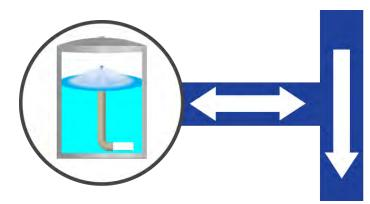




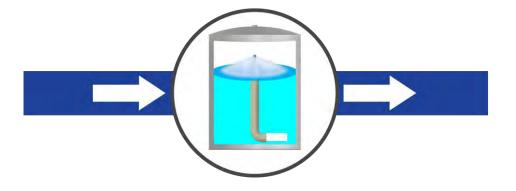
# THM / VOC Removal- System Location

Separate Vs. Common Inlet/Outlet Tanks

 Common: Water can bypass without ever entering the tank.



 Separate: Water must move through the tank to continue down the line.

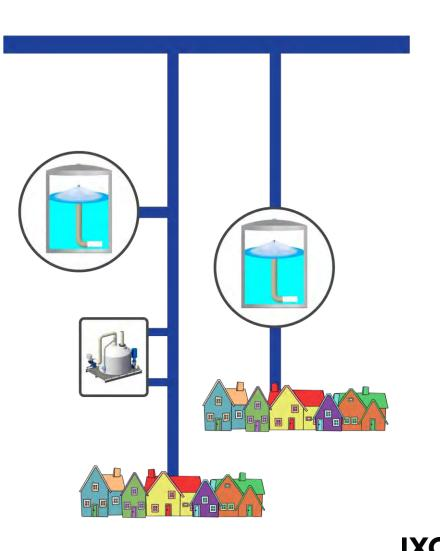




# THM / VOC Removal- System Location

### **Dead End Distribution**


- THMs can spike in lesser used & higher water age dead end sections of distribution.
- Separate Inlet/Outlet vs.
   Common Inlet/Outlet tanks.
- In-Line THM Removal Stations.
   Maintains flow-through and fire protection.



# THM / VOC Removal- in The Clearwell

Treatment at the clearwell can help down the line.

- THM removal at the clearwell can help the whole city system.
- Incoming THM levels are typically low and harder to remove.
- Due to high flow rates, it may be more cost effective to remove in distribution tanks.
- Sometimes chlorine is added later on in system defeating some of the benefits.





### THM / VOC Removal- In The Tank

Mixer, Ventilation, Spray Aeration

- Active removal.
- Provides THM volatilization.
- Systems can be reliably designed to provide a desired removal rate.
- Multiple spray aeration units can be installed to treat higher volumes.
- Larger blowers can be installed at ground level.

# SN SERIES- In-Tank Spray Aeration Components

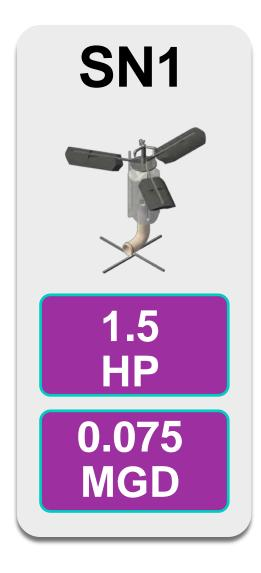
- Floating Spray Aeration
- Tank Mixing
- Tank or Ground Mounted Ventilation System


For all types of tanks & clearwells. Scalable to treat higher volumes.





# SN SERIES- Equipment Models











# SN SERIES- Collapsible Design

- No need to take the tank out of service.
- Fits through a 24" X 24" or larger hatch.
- Multiple spray aeration units can be installed through a single hatch.
- Simple tethering system is included.





# SN SERIES- In-Tank Spray Aeration

100% Proven.

Performance Guaranteed.


- No need to drain the tank.
- No disruption in service.
- Portable and scalable.
- Factory placement.



# SN SERIES- Pendulum Tethering



# SN SERIES-Multiple Spray Aeration Units

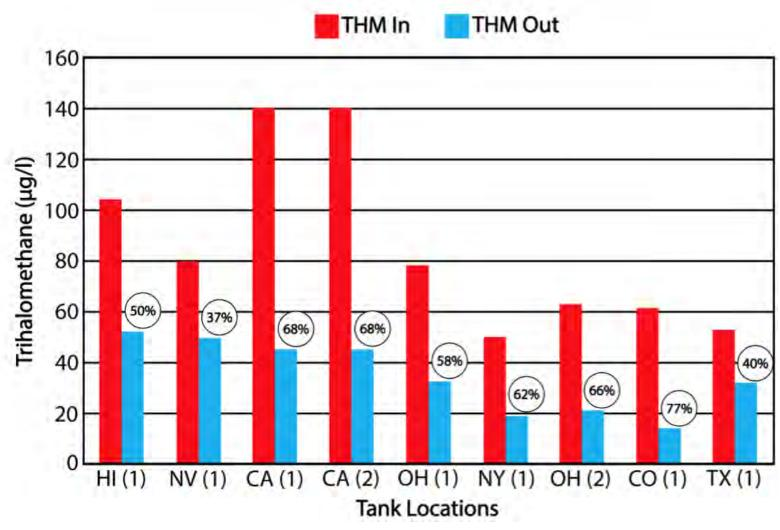


# SN SERIES-Multiple Spray Aeration Units




### THM / VOC Removal- Proven Results

Spray aeration systems can be designed for virtually all reservoirs and any desired trihalomethane reduction result.





### THM / VOC Removal- In The Tank



### **Mixer Only**

- Passive removal.
- Solution by dilution.
- Less stagnation.
- Use less chlorine.

### **Add Ventilation**


 Evacuate the headspace to reduce THM vapor saturation.



# SN SERIES- In-Tank Spray Aeration



# SN SERIES- In-Tank Spray Aeration



# **Ventilation Options- F4 Blowers**







# Ventilation Options- F8 / F11 Blowers






# Ventilation Ducting- F8 / F11 Blowers



For use in remote areas of the water distribution system.

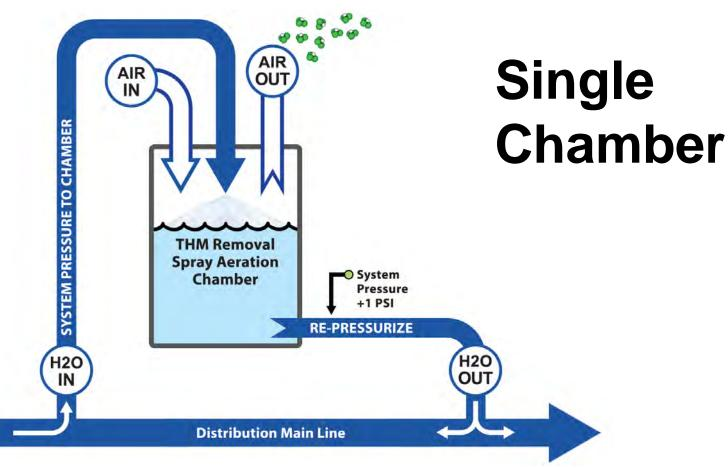
- Flow is never impeded to the users.
- For a "looped" area, one skid unit is required for each side of the loop.
- The system treats virtually all water that flows to the users, and can be designed for virtually any GPM and MGD in the affected region.





- A Inlet uses system pressure to power spray aeration.
- (B) Blower Intake
- (C) Air-Water Interface
- (D) Overflow
- (E) Air Exhaust
- (F) Outlet Pump
- G Control Panel included (not shown)

Configurations










### Customer Responsibilities

- Construct a pad and enclosure.
- Perform electrical and water main tie-ins.





# Potable Placement & Service Crews





# Contact Us!

+1 866-437-8076
watercare@ixom.com
www.ixomwatercare.com

